



**TRIP NOTES** 

# BELIEVE ACHIEVE INSPIRE

DEFEAT THE PEAKS: SNOWDON (YR WYDDFA) AT NIGHT CHALLENGE UK

Sat 06 Sep - Sun 07 Sep 2025





In aid of Macmillan Cancer Support

06 Sep - 07 Sep 2025

# 2 DAYS | UK | TOUGH

Beginning in the town of Llanberis, in the heart of the Snowdonia National Park, this spectacular challenge will see you and fellow fundraisers trekking to the top of Snowdon (Yr Wyddfa)....at night!

You will be fully supported all the way by our experienced Mountain Leaders and then celebrate at the finish line with a celebration breakfast.

This night time challenge will test your physical and mental limits but your efforts will be rewarded by knowing that all your hard work is going towards raising money to help your chosen cause.

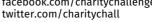
- · Take on the highest mountain in Wales at 1085m, at night!
- A unique way to challenge yourself and your senses
- Trek under the starry skies of Snowdonia to reach the summit of Snowdon (Yr Wyddfa)
- · Descend the mountain to a well earned celebration breakfast!
- Raise money for Macmillan Cancer Support and make a difference













# YOUR CHALLENGE DAY BY DAY

DAY 1 Sat 06 Sep

-

# Arrival and begin your challenge!

The event venue for this challenge is in the town of Llanberis in the heart of the Snowdonia National Park.

After registration and a full safety briefing from your challenge leaders you will strap on your head torches and begin the trek. During the trek you will be supported every step of the way by our fully qualified Mountain Leaders.

DAY 2 Sun 07 Sep

-

# Completion of your challenge!

You should reach the summit just as the sun begins to rise over the rest of the Snowdonia National Park. After the elation of reaching the top you must summon up the energy to return to the start where it will be time to relax and celebrate with a celebration breakfast.

After this you are free to depart, re-living your achievements on your way home!

NB

Please note: Charity Challenge reserve the right to make any amendments necessary to this itinerary.

The timings offered in this itinerary are offered as a guide only. Precise timings during the challenge may vary depending upon things such as weather, groups ability etc.

As this is a night challenge it is important that you make suitable plans for travelling home after the challenge to avoid driving when tired.













# In Summary Self funder

Pay a non-refundable registration fee of £45.00 when you book.

Then a balance of £**169.00** (5 weeks before your challenge).

Raise as much as you can for Macmillan Cancer Support.

# **Minimum sponsorship**

Pay a non-refundable registration fee of £45.00 when you book.

Raise a minimum of £400.00 for Macmillan Cancer Support.

#### In Detail

# **Self funder option**

The full cost of this challenge is £214.00. You will be required to pay the non-refundable registration fee of £45.00 at the time of booking, and 5 weeks before departure (02/08/2025) you will be required to pay the final balance of your challenge costs (£169.00). You will receive fundraising advice and sponsorship forms and be asked to raise as much as you can for Macmillan Cancer Support. As you have covered the full cost of the challenge, 100% of this fundraising will be retained by Macmillan Cancer Support.

# **Minimum sponsorship option**

You will be required to pay the non-refundable registration fee of £45.00 at the time of booking and to pledge to raise a minimum amount of sponsorship, £400.00 for Macmillan Cancer Support. You should send your sponsorship money to Macmillan Cancer Support as you raise it. At least 80% of the minimum sponsorship required (£320.00) must be sent to the charity 8 weeks before departure (by 12/07/2025), and the remaining 20% (£80.00) within 4 weeks of completing the challenge (by 05/10/2025). If you have raised the necessary funds, Macmillan Cancer Support will then pay the balance of your expedition costs (which will not exceed 49% of the minimum sponsorship target). The charity benefits by keeping the remaining sponsorship money and every pound over and above that you raise.

#### What's included?

# Before you go

- 12.5% off Cotswold Outdoor, Snow + Rock, and Runners Need
- Support materials (itinerary, kit list, fact file, Q&As, health notes, travel tips, responsible travel policy and guidance)
- Fundraising advice
- Fitness training notes
- Risk assessment and emergency management planning

# On your challenge

- Full back-up support including first-aid qualified staff and first-aid supplies

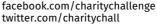














- All challenge management before, during and post event
- Hot breakfast at the end of your challenge
- A Macmillan branded snood and medal

# What's not included?

# Before you go

- Clothing and equipment listed on your Kit List

#### The details

# **Fundraising deadlines**

You will need to send your sponsorship money to the charity as you raise it. At least 80% of the minimum sponsorship required must be sent to the charity 8 weeks before departure (by 12/07/2025), and the remaining 20% within 4 weeks of completing the challenge (by 05/10/2025). If you have raised the necessary funds, the charity will then pay the balance of your challenge costs. The charity benefits by keeping the remaining sponsorship money and every pound over and above that you raise.

# **Typical group size**

The typical group size is 100 - 400 participants







# Why book with Charity Challenge?

- We are a multi-award winning challenge events specialist with over two decades of professional experience organising and leading challenges worldwide
- High quality route design that incorporates major landmarks and undiscovered highlights
- Fully supported walking challenge. Checkpoints, walking leaders and support vehicle.
- The very best leaders, who are fully qualified, highly experienced, knowledgeable and fun. They will do everything to help you complete the challenge and have a great time doing it!
- Thorough safety management systems in place (Challenge Safe)
- Medal at the finish
- The very highest quality Snowdon at Night on the market!

#### **Level of Difficulty**

This challenge is graded as tough. This is the perfect challenge for participants who are of an adventurous spirit and an open mind and who have taken part in a similar event previously and are prepared to put in the necessary training to push themselves on a more challenging trek.

You can tell your supporters that on your Snowdon at Night Challenge you will be:

- Trekking for approx 8 hours continuously.
- Covering 21km of undulating terrain, with the added challenge of walking through the night!
- Ascending a total of approx 975m in a single night.
- Trekking as part of a team, supporting each and every team member to get through the challenge.

#### **Training**

This is a long, sustained event of approx. 8 hours and covers varied terrain. It requires a good to high level of fitness and you should not underestimate the importance of training beforehand. Even if you are active and exercise regularly, it's good to adapt your training towards your chosen challenge. This is vital in building strength, cardiovascular stamina and muscle endurance for the endurance challenge ahead.

We recommend you start training as early as possible, ideally at least 4-6 months before your challenge. Make sure you check the distance, ascent and terrain of your challenge and create a training plan that builds up to this. Whilst you could start with short walks in your local area, it's important to build up towards walking the distance of your actual challenge and being out and active for several hours at a time. Make sure you also check the type of terrain your challenge will take place in and plan your training to include similar terrain. Whilst an hour in the gym can help, you should ideally be training in a similar environment to that of your actual challenge and for several hours at a time.

As this challenge involves steep terrain on a mountain, make sure you have training days that include similarly steep sections. Building up the muscles for both ascents and descents is important and can make all the difference in enjoying your final challenge. It is normal for knees to ache when building these muscles up and we would highly recommend training with walking poles to help ease the pressure on your knees. Make sure you set up your walking poles so they're a good length for you first – most outdoor stores will be able to advise on this and there are plenty of tutorials available online.

Training with the kit you will be using on your challenge is important so you can test it out beforehand and make sure it's fit for purpose. This includes wearing in any walking boots or shoes and experimenting with the socks you













wear so you don't get blisters on your challenge. Make sure you also get used to walking with a backpack with at least 2 litres of water in. It's very important to test out your waterproofs (both jacket and trousers) in the rain as there's nothing worse than finding out your waterproofs leak 2 hours into your 8 hour challenge!

As this challenge takes place at night, practicing walking at night with your headtorch is also useful although not essential. You should only do this on routes you are very familiar with where there is no risk of getting lost or put in danger. This will prepare you for being comfortable with walking with reduced visibility and using your headtorch.

A healthy balanced diet is as important as your physical training. Make sure you fuel up on energy giving carbohydrates and muscle-repairing proteins before a long training session and test out the snacks you plan to take on your challenge as you walk. Not everyone gets on with energy gels, but most people can benefit from a slow energy release banana or a quick sugar hit from a jelly baby!

We provide plenty of additional information and guidance in your personalised login area, including warm up, stretching, cardiovascular training, exercise intensity, cross training, resistance (weight) training, cool down and the hazards of over-training.

# **Group Size**

Our minimum group size is 20 and groups are typically made up of between 20-150 people. There will be one challenge leader for approximately every 10-15 participants and you may find you will naturally walk in smaller groups according to your own pace.

As this challenge takes place at night, and for your own safety, it is extremely important that you keep with your mountain leader throughout the challenge.

#### **Group Management**

This is a leader-led challenge and you will be accompanied by our challenge leaders at all times.

We employ experienced and fully qualified mountain leaders to accompany and lead you. The mountain leaders are first aid qualified and have extensive experience in leading challenges throughout the UK. They will be ultimately responsible for the running of the itinerary and the safety of your group. They will be carrying full safety equipment and mountain first aid kits with them at all times.

This challenge is designed and run as a team event and we encourage everyone taking part to support each other throughout the trek. This challenge is not designed as a race for individuals.

Partway into the challenge you will have begun to spread-out into your natural walking speeds. For larger groups, once you reach the first 'checkpoint' you may be allocated into a small group and designated a walking leader. These leaders will then be responsible for your safety. If you have any problems or need to join a faster or slower moving group, then please speak to your leader.

If you wish to walk together with friends, colleagues, family etc then this is no problem. Please just ensure that you all keep together and reach the checkpoint at the same time so that we can ensure you all get allocated together.













Your leaders will be aware of several important cut-off times at locations that we need people to reach by a certain time so the group can complete the challenge. This gives everyone plenty of time to reach the summit. Your leaders will manage the group pace and keep you informed about these and your options. If they think you might be struggling to achieve these times. In certain situations you may be asked to turn around and descend. We ask everyone to respect the leaders decisions. They are made with the group's safety in mind.

Please note that this route will not be marked by event arrows, nor is the event designed as an event for individuals to race. It is designed to be a team event, with like-minded people, all raising money for charity, supporting each other throughout the challenge.

#### Weather

As you know, the weather in the UK can be highly unpredictable and at times erratic, so being prepared is the key! Please check the weather forecasts to ensure that you bring suitable clothing and equipment for your challenge. We recommend you come prepared for any weather, which means bringing waterproofs and warm layers even if rain isn't forecast.

For challenges taking place in the mountains, it is worth checking out the Met Office's specialist mountain weather forecast here. You can use the search function to find the summit forecast for your challenge's main mountain summit (e.g. Snowdon Summit). You can also check the Mountain Weather Information Service forecast.

We will monitor the weather in the lead up to your challenge and make adjustments to the itinerary as required to ensure your challenge can take place as safely as possible. If a significant change has to be made to your challenge itinerary due to the weather, we will inform you as soon as is reasonably possible.

It is very unlikely that we will need to make significant adjustments to your challenge because of rain. Strong winds may require us to take a lower level route at times or to descend a hill or mountain early if the wind speeds become too much. Your experienced challenge leaders will manage this to ensure everyone is kept safe and their decision will be final.

In the event that lightning is forecast, we will still plan for the challenge to go ahead but will monitor the situation and make you aware of any change of plans. If there is already thunder and lightning when a challenge is due to begin, then the challenge will not begin on time. We will ask you to wait to see if the weather improves. Once we have a clear 1 hour window during which there has been no lightning/thunder AND there is also no further lightning in the forecast we would begin the challenge. If there is any thunder or lightning at any time on a hill or mountain challenge then the challenge will end and we will start to descend immediately.

For challenges taking place during a heatwave, we will ensure there is plenty of water available for you to keep your water bottles topped up or, if this isn't possible, we will advise you where you may need to carry more yourself. In extreme cases, we may need to adjust the itinerary to ensure the group can walk at a more suitable pace and have more rest breaks.

# **Terrain**

Despite its location in the UK, the difficulty of this trek should not be underestimated as it requires you to trek through the night, with tough ascents and descents, with the added challenge of walking in the dark. The route is













predominantly on good paths, but it's the variation of footpaths that makes this challenge a unique and fun experience. The famous 'zig-zags' contain several sections of loose scree that can be difficult when wet.

#### **Challenge Timings**

# Precise timings and locations will be supplied to you 1 month prior to the challenge.

Your challenge begins late in the evening (approx 11.45pm) when you will register and then meet the leaders, as well as the rest of your challenge team. You will then have your evening safety briefing. It is vital that everyone attend this safety briefing. Please note that dinner on the night before the challenge is not included.

After the safety briefing, we will begin walking and we estimate that it should take you approximately 8 hours to complete this challenge.

At the finish a celebration breakfast will be available, after which you are free to depart. We anticipate everyone to have completed this challenge by 7-8am.

As this is a night time challenge we would highly advise that you build in some time to rest and sleep before driving home.

Please note: Whilst we shall do all we can to stick to this finish time, please make sure you book flexible return tickets as delays can happen and we cannot guarantee a precise finishing time or be held responsible for any missed transport.

# Getting to and from the Challenge

The registration point will be situated in the town of Llanberis. Please consider using public transport when possible. The nearest train station is in Bangor and local buses can connect you to Llanberis. For more local travel information please visit the <u>Traveline Wales</u> website.

Please note: Whilst we shall do all we can to stick to the finish time, please make sure you book flexible return tickets as delays can happen and we cannot guarantee a precise finishing time or be held responsible for any missed transport.

Please note: We will send you precise instructions about how to get to the registration point, and the timings of the event, one month prior to the challenge. We reserve the right to use alternative registration points and finishing points when necessary.

# **Accommodation**

No accommodation is provided for this challenge.

There are plenty of accommodation options in and around the town of Llanberis. Please check the <u>Visit Snowdonia</u> <u>website</u> for a range of different options.

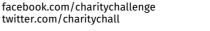














# **Food & Drink**

The following meals are included in the cost of this challenge:

- Celebration breakfast on Sunday morning, after the challenge

We advise you to bring enough bottles to ensure you have 2 litres of water on you at all times. We would encourage you to also bring some of your own preferred snacks to keep you going during the challenge.

Water will be available at the event venue, however we would advise that you arrive at the start with your water bottles already filled. There will be no additional water available on the mountain.

Please ensure you have had a substantial dinner before arriving.

If you have a severe allergy or dietary need, such as a severe nut allergy, please ensure you provide as much detail as possible about this when booking on the challenge (e.g. whether you need an epipen, whether it is an airborne allergy or not etc). If you have informed us of any allergies or special dietary needs as part of the challenge booking process, we will endeavour to ensure appropriate meals and checkpoint snacks are available to you. However, we would encourage you to also bring your own favourite snacks with you to ensure your energy levels stay topped up throughout the challenge. Please be aware that it may not always be possible for us to cater to special dietary or allergy needs – we will get in touch if this is the case.

# **Clothing & Equipment**

This is a tough challenge and to give yourself the best chance of successfully completing it please make sure that you have consulted the kit list carefully and that you have all kit marked as essential. No spare kit will be provided on the challenge.

# **Footwear**

The most appropriate footwear for this challenge is a pair of walking boots. Walking boots provide more ankle support than shoes and can help protect you from ankle twists and sprains. They also have much better grip than your average sports trainer. Boots generally have stiffer soles that can better protect your feet from rough and rocky terrain, providing more comfort when you're walking on uneven terrain for any length of time. In bad weather, walking boots can also keep your feet drier and warmer.

Many people prefer to wear a trail shoe instead of boots as they find that they are lighter and more comfortable. Trail shoes are fine to wear, but please make sure that they have good grip on the soles. Sports trainers are not appropriate.

It is important to wear footwear that is the right fit for your particular feet. We recommend seeking advice from your local outdoor retailer and trying several different brands and models out to find the pair that you find most comfortable. Remember to check how waterproof they are. It is particularly important that you make sure that your footwear is well worn in, that you have tested them out with suitable walking socks and that you have any blister plasters that you may need.













# Waterproofs

As the weather can change quickly in the UK, it is important to make sure that you bring an appropriate waterproof jacket and waterproof trousers. Make sure you test these out before your challenge to check they can keep you dry for 10-12 hours at a time – you don't want to find out your waterproof jacket is too thin partway into your challenge!

# **Walking Poles**

We highly recommend bringing walking poles to help you look after tired knees on steep ascents and descents. Your leaders will be happy to show you how to use them on the challenge, or you can check online in advance for videos on how to set them up for your height and the best way to use them.

#### **Personal First Aid**

Your leaders will carry an appropriate group first aid kit on the challenge, but it is a good idea to bring personal first aid items along for yourself. These may include blister plasters or physio tape, any personal medication and any knee or ankle supports.

If you carry an epipen, please make sure you bring two and that your leaders know where they are kept.

#### **Head Torch**

As this challenge runs through the night it is vital that you bring with you a good quality head torch along with spare batteries. Good quality head torches can be expensive, so rather than buying one it is possible to hire a very good quality one from Outdoorhire for £6.

You will also need to consider bringing clothing and kit appropriate to the weather on the day of your challenge. Remember that the weather and temperature on the summit of a mountain can vary significantly from that in a valley. This may mean bringing hats and gloves as well as extra layers to keep you warm. Or it may mean bringing a sunhat, suncream and extra water. On some challenges, it will mean bringing kit for all weathers!

Once you book you will have access to kit discounts with our partners OutdoorHire and Cotswold Outdoor.

Please be aware that because of the environment that this challenge takes place in our leaders may ask to see the vital parts of your kit. Participants found without kit marked on the kit list as essential may not be allowed to take part in the challenge.

# **Toilets**

Toilet facilities are limited on this route. There will be bathroom facilities both at the start and end of the trek.

Please be aware that both the halfway house and summit building toilets will not be open during the hours of this challenge.

Where public toilets are not available then toileting is available in the great outdoors! Please make sure to follow the countryside code and take all litter, including tissues and toilet paper, home with you.













# Money

During the trek there will be no opportunities to purchase other things.

There are numerous shops and cafes in Llanberis that will be open in the evening before and the morning after the challenge.

#### Safety

Charity Challenge considers the safety of all of our participants and staff to be a top priority, and as such we have set up Challenge Safe, one of the most advanced and thorough safety management systems in the industry. Challenge Safe formalises our ethos when it comes to safety, and brings together the procedures and risk management strategies that we use to audit all aspects of our challenges, from vehicles to accommodation to the challenge activity itself. Your welfare is absolutely paramount!

Here are a few important points that you should be aware of:

- The terrain on the challenge is often rocky and in wet conditions can be extremely slippery. Please make sure that your walking boots have good grip. Trainers are not appropriate as they lack grip.
- Trekking at night is by its nature a hazardous activity. A powerful, good quality headtorch is absolutely vital.
- Due to extra risks posed by trekking at night we always use a higher ratio of Mountain Leaders to maximise safety. It is very important that you always listen to your leaders at all points and obey any decisions they make.
- The weather at night can be very different to during the day. Please make sure you carry an additional warm layer, waterproof jacket and trousers and a hat and gloves.
- Ensure that you eat lots throughout the night and keep yourself hydrated by drinking lots of fluids.

# **Emergencies**

Your leading team are trained to deal with emergency situations in remote areas and will be carrying mobile phones and radios in case the emergency services need to be contacted. The event is not run as a race and you will never be encouraged to walk at a pace 'beyond your ability'. There will always be a wide variety in people's walking abilities which will be carefully managed by the leader team. This team will always keep the group together for maximum safety and set a sensible pace for all to achieve this challenge within 7-8hrs. We have a high ratio of leaders so if anyone is struggling and needs to descend they will be accompanied by one of our leaders.

#### **Pre-Existing Medical Conditions**

We do not professionally vet your medical details. Please assess for yourself whether you are fit and able to take on the challenge. Please review the detailed Trip Notes and itinerary to get a better idea of what is involved. Please speak to your doctor or specialist if you have any concerns about taking part. If you suffer from a severe allergy, you are required to contact us to discuss any requirements. If you think that there are things we can do to make the challenge more accessible/comfortable for you, it is your responsibility to let us know, and we will then let you know if we can accommodate your request. Whilst we will do our best to put in place appropriate measures we cannot guarantee that this will be possible.

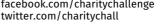














# **Medical Support**

First Aid qualified staff will be provided with the medical details that you give on your booking form but please note that they are on the challenge to support with medical matters related to the challenge environment and terrain itself, i.e. heat/cold and so on. They will deal with any incidents and accidents (cuts, sprains, breaks and so on). They are not intended to continue any ongoing specialist medical care that you receive in the UK for pre-existing medical conditions, and should not be assumed to have any professional experience of your specific medical condition.

If you have any specific needs around pre-existing medical conditions, you should discuss these with your family doctor or specialist in advance and then discuss any advice given by them with the challenge leader.

#### Insurance

We don't offer insurance for our UK trips, as any medical emergencies would naturally be covered through the NHS. Therefore, the main thing that you will not be covered for is cancellation. You can see our cancellation policy within our terms and conditions <a href="here">here</a>. If you wish, you could look into your own policy that covers cancellation for travel within the UK.

#### **Responsible Tourism**

Charity Challenge believes that all of its challenges, whether in the UK or overseas, should have a positive impact on the communities we visit. We are committed to sustainable and responsible tourism and always aim to make sure that we minimise our impact on the local environment.

You can help us to achieve this goal by:

- Adopting a policy of 'leave no trace'. You can read more about this here.
- Taking all litter off the trek with you, including fruit peels and skins.
- Using public toilets when available and taking any tissues from 'wild wees' home with you.
- Stick to the footpaths at all times and avoid walking on their edges, to help prevent erosion from spreading.
- Only using the car park(s) designated for your event, and not parking on the local streets.
- Keeping noise to a minimum when passing houses in residential areas.
- Refraining from bringing glowsticks with you on our night challenges. This prevents them from becoming litter on the mountains when they are dropped.
- Leaving rocks, plants and other natural objects as you find them. Please don't take these home with you.
- Avoid transporting and introducing invasive species by cleaning your outdoor gear regularly.
- Contributing to the local economy by paying for parking, staying an additional night in the local area or enjoying a local meal out.
- Being patient and understanding if at points you have to wait or slow down due to others being on the same path.

We ask you to think carefully about any memorial type activities you may plan for your challenge. We fully appreciate the emotional importance our challenges have for many of our participants and encourage you to mark that special moment in your own way, whilst ensuring that the natural beauty and protection of the environment you're in is maintained. Leaving photos or other memorabilia or writing on stones is contrary to the leave no trace













principle. Remember: 'Take only memories, leave only footprints'.

For more details about our responsible tourism policy then please click here.

# Plan ahead to avoid travelling home tired

This is a tough challenge that will see you staying awake through the night. For this reason, please factor in some rest before you travel home. We would encourage you to consider either using public transport to travel home, arrange for a friend or relative to give you a lift, or to book accommodation nearby so that you can get some sleep before travelling home.

Llanberis has a variety of different accommodation options. Please check VisitSnowdonia for a list of accommodation options.

# What route do you use on this challenge?

On this challenge we ascend and descend using the Llanberis path.

#### Will I see the sunrise?

This is not guaranteed, as it is dependent on the group walking speed, the time of year and nature's influences!

This itinerary is designed to be an 'at night' challenge, so the aim is to trek at night, not to reach the summit to see the sunrise.









